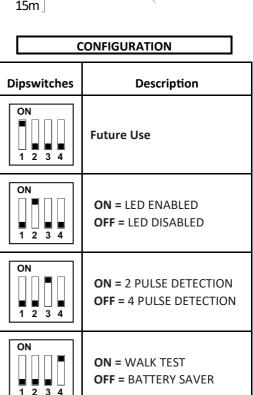


- Wireless Xwave² and Xwave² Lite protocols
- Up to 600m line of sight transmission
- Unique and convenient front access for configuring and wiring
- Small pet and rodent immunity (15kg max.)
- Selectable LED indication
- 120 second battery saver time
- Configurable walk test and pulse counts
- Mountable on flat surfaces or in corner
- Optional swivel bracket for both ceiling or wall mounting



INSTALLATION

- Remove the bottom cover by pinching and sliding downward.
- •Set configuration using the dipswitches.
- •Remove battery tab and replace the bottom cover.
- Do a thorough Walk Test after power up.



Do not expose to heating or cooling objects.

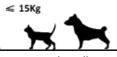


Do not install behind any object that would block the PIR.

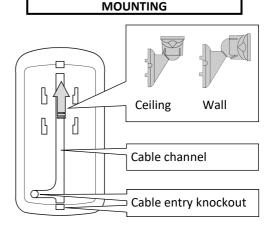


Prevent direct sun light from reaching the PIR.

2.1 to 2.4m



Pets 15Kg and smaller. Avoid any areas pets can climb.



- If using, attach the optional bracket securely to the wall or ceiling and slide the detector onto the brackets vertical slots.
- Knock out the cable entry opening and feed wire through opening and into PIR.

SPECIFICATIONS

SFECIFICATIONS	
Power	CR123A Battery
Battery Life	2 years typical use
Wireless Transmission	869,52 MHz
Transmission Range	100m line of sight
Battery Saver	120 seconds
Temp Range	-10°C to +55°C
Pulse Count	2 or 4
Viewing Angle	95°
Mounting Height	2.1m — 2.4m
"Warmup" Period	± 45 seconds
Detection Range	up to 15m



Only use the manufacturer approved or equivalent battery. Dispose of batteries in compliance with environmental regulations of your country.